November 2012

# FPF1504 Advanced Load Management Switch

## **Features**

- 1.0 V to 3.6 V Input Voltage Operating Range
- Typical R<sub>DS(ON)</sub>:
  - 15 mΩ at V<sub>IN</sub>=3.3 V
  - 20 mΩ at V<sub>IN</sub>=1.8 V
  - 55 mΩ at V<sub>IN</sub>=1.0 V
- Slew Rate Control with t<sub>R</sub>: 130 μs
- Output Discharge Function
- Low <1 µA Quiescent Current at V<sub>ON</sub>=V<sub>IN</sub>
- ESD Protected: 4000 V HBM, 2000 V CDM
- GPIO/CMOS-Compatible Enable Circuitry

# **Applications**

- Mobile Devices and Smart Phones
- Portable Media Devices
- Digital Cameras
- Advanced Notebook, UMPC, and MID
- Portable Medical Devices
- GPS and Navigation Equipment

## **Description**

The FPF1504 is a low-R<sub>DS</sub> P-channel MOSFET load switch of the IntelliMAX $^{\text{TM}}$  family. Integrated slew-rate control prevents excessive inrush current from the supply rails with capacitive loads common in power applications. In addition, the FPF1504 features output discharge capability.

The input voltage range operates from 1.0 V to 3.6 V to fulfill today's mobile device supply requirements. Switch control is by a logic input (ON pin) capable of interfacing directly with low-voltage CMOS control signals and GPIOs in embedded processors.

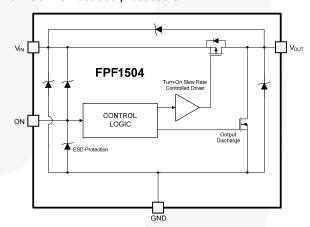


Figure 1. Block Diagram

# **Ordering Information**

Part Number	Part Marking	R <sub>DS(ON)</sub> (Typical) At 1.8V <sub>IN</sub>	Input Buffer	Output Discharge	ON Pin Activity	t <sub>R</sub>	Package
FPF1504UCX	G4	20 mΩ	CMOS	YES	Active HIGH	130 µs	4-Ball, Wafer-Level Chip-Scale Package (WLCSP), 1.0 x 1.0 mm, 0.5 mm Pitch
FPF1504BUCX (Preliminary)	G4	20 mΩ	CMOS	YES	Active HIGH	130 µs	4-Ball, WLCSP, with Backside Laminate (BSL), 1.0 x 1.0 mm, 0.5 mm Pitch

# **Application Diagram**

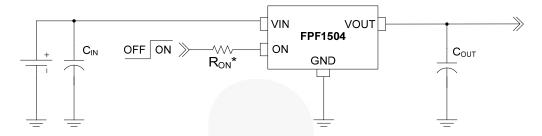


Figure 2. **Typical Application** 

## Notes:

- $C_{IN}$ =1 $\mu$ F, X5R, 0603, for example Murata GRM185R60J105KE26.
- $C_{OUT}$ =1 $\mu$ F, X5R, 0805, for example Murata GRM216R61A105KA01.
- $R_{ON}$  =470 k $\Omega$ , typical recommended. \* Required for applications with  $V_{IH} > V_{IN}$ .

## **Pin Configurations**



Pin 1

1 x 1 mm WLCSP Bumps Facing Down

 $V_{\text{OUT}}$ A2 )  $V_{IN}$ **GND** ON B1 (B2)

Figure 5. Pin Assignments (Top View)

Figure 4. 1 x 1 mm WLCSP Bumps Facing Up

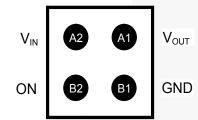


Figure 6. Pin Assignments (Bottom View)

## **Pin Definitions**

Pin#	Name	Description		
A1	V <sub>OUT</sub>	Switch Output		
A2	$V_{IN}$	Supply Input; Input to the Power Switch		
B1	GND	Ground		
B2	ON	ON/OFF Control, Active HIGH		

## **Physical Dimensions**

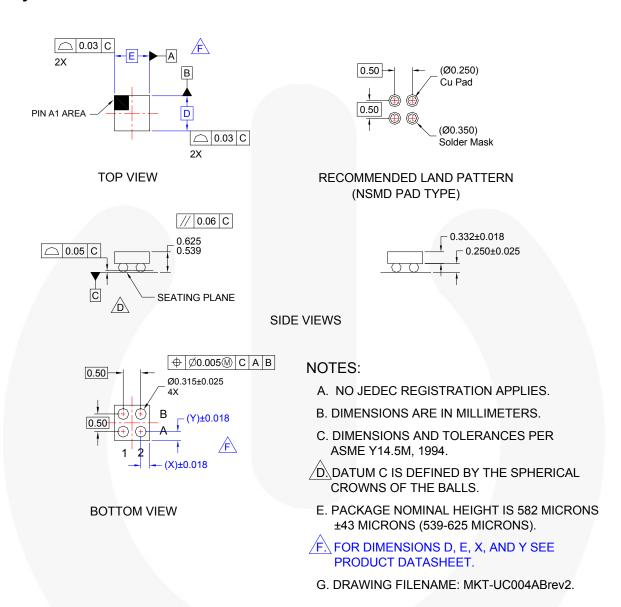


Figure 25. 4-Ball, 1.0 x 1.0mm Wafer-Level Chip Scale (WLCSP) Packaging

## **Product-Specific Dimensions**

Product	D	E	X	Y
FPF1504UCX	960 μm ±30 μm	960 μm ±30 μm	0.230 mm	0.230 mm
FPF1504BUCX (Preliminary)	960 μm ±30 μm	960µm ±30µm	0.230 mm	0.230 mm

Package drawings are provided as a service to customers considering Fairchild components. Drawings may change in any manner without notice. Please note the revision and/or date on the drawing and contact a Fairchild Semiconductor representative to verify or obtain the most recent revision. Package specifications do not expand the terms of Fairchild's worldwide terms and conditions, specifically the warranty therein, which covers Fairchild products.

Always visit Fairchild Semiconductor's online packaging area for the most recent package drawings: <a href="http://www.fairchildsemi.com/packaging/">http://www.fairchildsemi.com/packaging/</a>.





## TRADEMARKS

The following includes registered and unregistered trademarks and service marks, owned by Fairchild Semiconductor and/or its global subsidiaries, and is not intended to be an exhaustive list of all such trademarks.

2Cool<sup>T</sup> F-PFS™ AccuPower™ FRFET® Global Power Resource SM AX-CAPIM GreenBridge™ BitSiC™ Green FPS™ Build it Now™ CorePLUS™ Green FPS™ e-Series™ CorePOWER™ Gmax™ GTO™ CROSSVOLT™ IntelliMAX™ CTL™

Current Transfer Logic™ ISOPLANAR™
DEUXPEED® Making Small Speakers Sound Louder

and Better Dual Cool™ EcoSPARK® MegaBuck™ MICROCOUPLER™ EfficientMax™ ESBC™ MicroFET™ MicroPak™ MicroPak2™ Fairchild<sup>®</sup> MillerDrive™ Fairchild Semiconductor® MotionMax™ FACT Quiet Series™ mWSaver™ FACT OptoHiT™ FAST® OPTOLOGIC® FastvCore™ OPTOPLANAR®

PowerTrench®
PowerXS™
Programmable Active Droop™
QFET®
QS™
Quiet Series™
RapidConfigure™

Saving our world, 1mW/W/kW at a time™ SignalWise™ SmartMax™

SMART START™ Solutions for Your Success™ SPM®

SPM®
STEALTH™
SuperSOT™-3
SuperSOT™-6
SuperSOT™-8
SuperSOT™-8
SupreMOS®
SyncFET™
Sync-Lock™
GENERAL®\*

The Power Franchise®

Franchise

TinyBoost™

TinyBuck™

TinyCalc™

TinyLogic®

TinyPOPTO™

TinyPOWer™

TinyPWM™

TinyWire™

TranSiC™

TriFault Detect™

TRUECURRENT®\*

µSerDes™

UHC<sup>®</sup>
Ultra FRFET™
UniFET™
VCX™
VisualMax™
VoltagePlus™
XS™

#### DISCLAIMER

FETBench™

FlashWriter®\*

FPS™

FAIRCHILD SEMICONDUCTOR RESERVES THE RIGHT TO MAKE CHANGES WITHOUT FURTHER NOTICE TO ANY PRODUCTS HEREIN TO IMPROVE RELIABILITY, FUNCTION, OR DESIGN. FAIRCHILD DOES NOT ASSUME ANY LIABILITY ARISING OUT OF THE APPLICATION OR USE OF ANY PRODUCT OR CIRCUIT DESCRIBED HEREIN; NEITHER DOES IT CONVEY ANY LICENSE UNDER ITS PATENT RIGHTS, NOR THE RIGHTS OF OTHERS, THESE SPECIFICATIONS DO NOT EXPAND THE TERMS OF FAIRCHILD'S WORLDWIDE TERMS AND CONDITIONS, SPECIFICALLY THE WARRANTY THEREIN, WHICH COVERS THESE PRODUCTS.

#### LIFE SUPPORT POLICY

FAIRCHILD'S PRODUCTS ARE NOT AUTHORIZED FOR USE AS CRITICAL COMPONENTS IN LIFE SUPPORT DEVICES OR SYSTEMS WITHOUT THE EXPRESS WRITTEN APPROVAL OF FAIRCHILD SEMICONDUCTOR CORPORATION.

#### As used herein

- Life support devices or systems are devices or systems which, (a) are
  intended for surgical implant into the body or (b) support or sustain
  life, and (c) whose failure to perform when properly used in
  accordance with instructions for use provided in the labeling, can be
  reasonably expected to result in a significant injury of the user.
- A critical component in any component of a life support, device, or system whose failure to perform can be reasonably expected to cause the failure of the life support device or system, or to affect its safety or effectiveness.

#### ANTI-COUNTERFEITING POLICY

Fairchild Semiconductor Corporation's Anti-Counterfeiting Policy. Fairchild's Anti-Counterfeiting Policy is also stated on our external website, www.fairchildsemi.com, under Sales Support.

Counterfeiting of semiconductor parts is a growing problem in the industry. All manufacturers of semiconductor products are experiencing counterfeiting of their parts. Customers who inadvertently purchase counterfeit parts experience many problems such as loss of brand reputation, substandard performance, failed applications, and increased cost of production and manufacturing delays. Fairchild is taking strong measures to protect ourselves and our customers from the proliferation of counterfeit parts. Fairchild strongly encourages customers to purchase Fairchild parts either directly from Fairchild or from Authorized Fairchild Distributors who are listed by country on our web page cited above. Products customers buy either from Fairchild directly or from Authorized Fairchild Distributors are genuine parts, have full traceability, meet Fairchild's quality standards for handling and storage and provide access to Fairchild's full range of up-to-date technical and product information. Fairchild and our Authorized Distributors will stand behind all warranties and will appropriately address any warranty issues that may arise. Fairchild will not provide any warranty coverage or other assistance for parts bought from Unauthorized Sources. Fairchild is committed to combat this global problem and encourage our customers to do their part in stopping this practice by buying direct or from authorized distributors.

## PRODUCT STATUS DEFINITIONS

## **Definition of Terms**

Datasheet Identification	Product Status	Definition
Advance Information	Formative / In Design	Datasheet contains the design specifications for product development. Specifications may change in any manner without notice.
Preliminary	First Production	Datasheet contains preliminary data; supplementary data will be published at a later date. Fairchild Semiconductor reserves the right to make changes at any time without notice to improve design.
No Identification Needed	Full Production	Datasheet contains final specifications. Fairchild Semiconductor reserves the right to make changes at any time without notice to improve the design.
Obsolete	Not In Production	Datasheet contains specifications on a product that is discontinued by Fairchild Semiconductor. The datasheet is for reference information only.

Rev. 162

<sup>\*</sup> Trademarks of System General Corporation, used under license by Fairchild Semiconductor.