

DS9100 Touch and Hold Probe Stampings

www.dalsemi.com

FEATURES

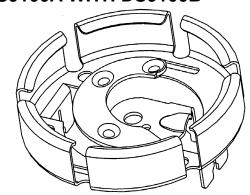
- Compact two-piece, all-metal receptacle for F5 MicroCanTM
- Accepts two-thirds of the MicroCan (onethird of MicroCan will extend out)
- Allows reading <u>i</u>Buttons with either momentary or dwelled contact
- Outer ring will hold MicroCan for dwelled contact
- Two options for data contact: cantilever (DS9100B) or coiled spring (DS9100C)
- >10000 insertion/withdrawal cycles with no performance degradation
- Redundancy of contacts and high contact force ensure reliability
- Probe withstands high temperatures required for PCB solder reflow operations
- Material is stainless steel with selective tinlead plating for optimal solderability to printed circuit board
- Cleaning fluids drain freely for quick clean up

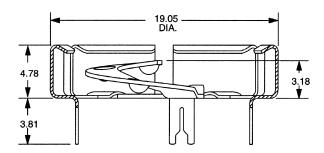
ORDERING INFORMATION

DS9100A Outer Contact (Ground)

DS9100B Center Contact Cantilever (Data)
DS9100C Center Contact Coiled Spring (Data)

DS9100A WITH DS9100B

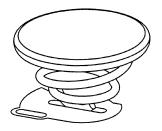




Dimensions are in millimeters

DS9100C WITH CORRECT ORIENTATION TO SOLDER PAD



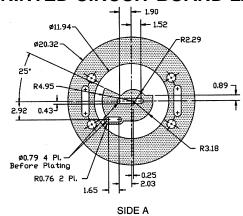


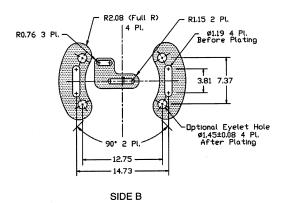
DESCRIPTION

The DS9100 Touch and Hold Probe Stampings' function is similar to the DS9098 <u>i</u>Button Retainer. An F5 MicroCan will fit completely into the DS9098, but the flange and about one-third of the can will extend out if pressed into the DS9100. As a probe, the DS9100A together with the coiled spring DS9100C allows reading <u>i</u>Buttons on contact. With additional pressure, the stiff springs of the DS9100A's outer ring will deflect and grip the MicroCan sufficiently to provide a continuous contact to both the can rim (ground) and the can lid (data). If reading on contact is not required, the cantilever type center contact DS9100B can be used rather than the DS9100C.

1 of 2 102199

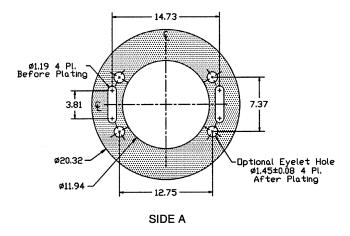
PRINTED CIRCUIT BOARD LAYOUTS





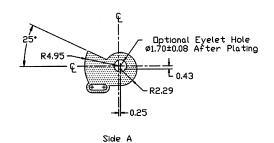
Compatible PCB layout.

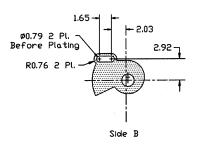
Good for either center part DS9100B or DS9100C



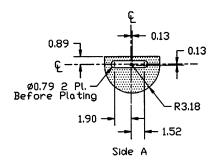
Additional diminsions for ground contact.

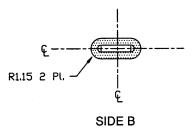
CENTER-DATA OUTER RING-GROUND COPPER CLADDING>0.3 kg/m 2 or > 34 μ m (>1 oz/sq. ft)





Center piece optimized for cantilever DS9100B





Center piece optimized for coiled spring DS9100C

Dimensions are in millimeters.

The DS9100 stampings are mounted on Side A of the printed circuit board.

2 of 2 102199