DS8669

DS8669 2-Digit BCD to 7-Segment Decoder/Driver



Literature Number: SNOSBM8A



DS8669 2-Digit BCD to 7-Segment Decoder/Driver

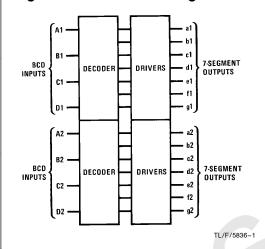
General Description

The DS8669 is a 2-digit BCD to 7-segment decoder/driver for use with common anode LED displays. The DS8669 drives 2 7-segment LED displays without multiplexing. Outputs are open-collector, and capable of sinking 25 mA/segment. Applications include TV and CB channel displays.

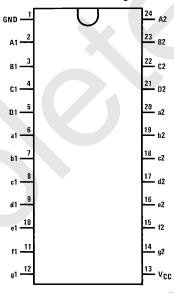
Features

- Direct 7-segment drive
- 25 mA/segment current sink capability
- Low power requirement—16 mA typ
- Very low input currents—2 µA typ
- Input clamp diodes to both V_{CC} and ground
- No multiplexing oscillator noise

Logic and Connection Diagrams







TL/F/

Top View
Order Number DS8669N
See NS Package Number N24A

Absolute Maximum Ratings (Note 1)

If Military/Aerospace specified devices are required, please contact the National Semiconductor Sales Office/Distributors for availability and specifications.

 Supply Voltage
 7V

 Input Current
 20 mA

 Output Voltage
 12V

 Storage Temperature Range
 -65°C to + 150°C

Maximum Power Dissipation* at 25°C
Molded Package 2005 mW

Lead Temperature (Soldering, 10 seconds) 300°C
*Derate molded package 16.04 mW/°C above 25°C.

Operating Conditions

	Min	Max	Units
Supply Voltage (V _{CC})	4.5	6.0	V
Temperature (T _A)	0	+70	°C

Electrical Characteristics V_{CC} = 5.25V, (Note 2)

as max or min on absolute value basis.

Symbol	Parameter	Conditions	Min	Тур	Max	Units
V_{IH}	Logical "1" Input Voltage	V _{CC} = Min	2.0		V _{CC} + 0.6	V
V_{IL}	Logical "0" Input Voltage	V _{CC} = Min	-0.3		0.8	V
lo	Logical "1" Output Leakage Current	$V_{CC} = Max,$ $V_{OUT} = 10V$			50	μА
V _{OL}	Logical "0" Output Voltage	$I_{OL} = 25 \text{ mA},$ $V_{CC} = \text{Min}$		0.4	0.8	V
I _{IH}	Logical "1" Input Current	$V_{IN} = V_{CC} = Max$		2.0	10	μΑ
I _{IL}	Logical "0" Input Current	$V_{IN} = 0V,$ $V_{CC} = Max$		-0.1	-10	μΑ
I _{CC}	Supply Current	All Outputs Low, V _{CC} = Max		16	25	mA
V _{IC}	Input Clamp Voltage	I _{IN} = 10 mA			V _{CC} + 1.5V	V
		$I_{IN} = -10 \text{ mA}$			-1.5V	V
t _{pd0}	Propagation Delay to a Logical "0" from Any Input to Any Output	$R_{L} = 400\Omega$ $C_{L} = 50 \text{ pF}$			10	μs
t _{pd1}	Propagation Delay to a Logical "1" from Any Input to Any Output	$T_A = 25^{\circ}C$			10	μs

Note 1: "Absolute Maximum Ratings" are those values beyond which the safety of the device cannot be guaranteed. They are not meant to imply that the devices should be operated at these limits. The table of "Electrical Characteristics" provides conditions for actual device operation.

Note 2: Unless otherwise specified min/max limits apply across the 0°C to +70°C range for the DS8669. All typicals are given for $V_{CC}=5.25$ V and $T_A=25$ °C. Note 3: All currents into device pins shown as positive, out of device pins as negative, all voltages referenced to ground unless otherwise noted. All values shown

Truth Table

IN	IPUT I	LEVE	LS	SEGMENT OUTPUTS															
D_{N}	CN	BN	ΑN	a1	b 1	c1	d1	e1	f1	g1	a2	b2	c2	d2	e2	f2	g2	DISPLAY 1	DISPLAY 2
0	0	0	0	0	0	0	0	0	0	1	0	0	0	0	0	0	1		
0	0	0	1	1	0	0	1	1	1	1	1	0	0	1	1	1	1	/	/
0	0	1	0	0	0	1	0	0	1	0	0	0	1	0	0	1	0	7	ıΞ
. 0	0	1	1	0	0	0	0	1	1	0	0	0	0	0	1	1	0	<u> </u>	∄
0	1	0	0	1	0	0	1	1	0	0	1	0	0	1	1	0	0	<i>-</i> -/	7-/
0	1	0	1	0	1	0	0	1	0	0	0	1	0	0	1	0	0	5	5
0	1	1	0	0	1	0	0	0	0	0	0	1	0	0	0	0	0	5	<u> </u>
0	1	1	1	0	0	0	1	1	1	1	0	0	0	1	1	1	1	7	7
1	0	0	0	0	0	0	0	0	0	0	0	0	0	0	0	0	0		
1	0	0	1	0	0	0	0	1	0	0	0	0	0	0	1	0	0	9	5
1	0	1	0	0	1	1	0	0	0	1	1	0	0	1	0	0	0		$\vdash\vdash$
1	0	1	1	0	0	0	1	0	0	0	1	0	0	0	0	1	1	A	<i></i> ;
1	1	0	0	0	0	1	1	0	0	0	1	1	1	0	0	0	1	F'	L
1	1	0	1	0	1	1	0	0	0	0	0	1	1	1	0	0	0	E	F
1	1	1	0	1	1	1	1	1	1	0	1	1	1	1	1	1	0	/-/	-
1	1	1	1	1	1	1	1	1	1	1	1	1	1	1	1	1	1	(Blank)	(Blank)

"0" = Segment ON

"1" = Segment OFF

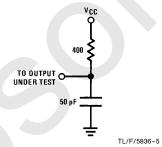
TL/F/5836-3

Display Segment Notation

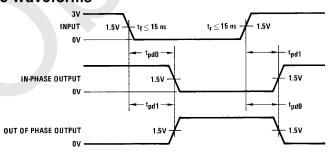


TL/F/5836-4

AC Test Circuit

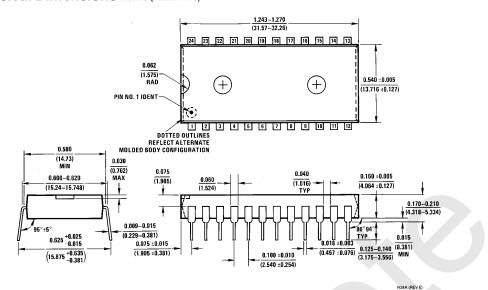


Switching Time Waveforms



TL/F/5836-6

Physical Dimensions inches (millimeters)



Molded Dual-In-Line Package (N) Order Number DS8669N NS Package Number N24A

LIFE SUPPORT POLICY

NATIONAL'S PRODUCTS ARE NOT AUTHORIZED FOR USE AS CRITICAL COMPONENTS IN LIFE SUPPORT DEVICES OR SYSTEMS WITHOUT THE EXPRESS WRITTEN APPROVAL OF THE PRESIDENT OF NATIONAL SEMICONDUCTOR CORPORATION. As used herein:

- Life support devices or systems are devices or systems which, (a) are intended for surgical implant into the body, or (b) support or sustain life, and whose failure to perform, when properly used in accordance with instructions for use provided in the labeling, can be reasonably expected to result in a significant injury to the user.
- A critical component is any component of a life support device or system whose failure to perform can be reasonably expected to cause the failure of the life support device or system, or to affect its safety or effectiveness.



National Semiconductor Corporation 1111 West Bardin Road Arlington, TX 76017 Tel: 1(800) 272-9959 Fax: 1(800) 737-7018 National Semiconductor Europe

Fax: (+49) 0-180-530 85 86 Email: cnjwge@tevm2.nsc.com Deutsch Tel: (+49) 0-180-530 85 85 English Tel: (+49) 0-180-532 78 32 Français Tel: (+49) 0-180-532 93 58 Italiano Tel: (+49) 0-180-534 16 80 National Semiconductor Hong Kong Ltd. 13th Floor, Straight Block, Ocean Centre, 5 Canton Rd. Tsimshatsui, Kowloon Hong Kong Tel: (852) 2737-1600 Fax: (852) 2736-9960 National Semiconductor Japan Ltd. Tel: 81-043-299-2309 Fax: 81-043-299-2408

IMPORTANT NOTICE

Texas Instruments Incorporated and its subsidiaries (TI) reserve the right to make corrections, modifications, enhancements, improvements, and other changes to its products and services at any time and to discontinue any product or service without notice. Customers should obtain the latest relevant information before placing orders and should verify that such information is current and complete. All products are sold subject to TI's terms and conditions of sale supplied at the time of order acknowledgment.

TI warrants performance of its hardware products to the specifications applicable at the time of sale in accordance with TI's standard warranty. Testing and other quality control techniques are used to the extent TI deems necessary to support this warranty. Except where mandated by government requirements, testing of all parameters of each product is not necessarily performed.

TI assumes no liability for applications assistance or customer product design. Customers are responsible for their products and applications using TI components. To minimize the risks associated with customer products and applications, customers should provide adequate design and operating safeguards.

TI does not warrant or represent that any license, either express or implied, is granted under any TI patent right, copyright, mask work right, or other TI intellectual property right relating to any combination, machine, or process in which TI products or services are used. Information published by TI regarding third-party products or services does not constitute a license from TI to use such products or services or a warranty or endorsement thereof. Use of such information may require a license from a third party under the patents or other intellectual property of the third party, or a license from TI under the patents or other intellectual property of TI.

Reproduction of TI information in TI data books or data sheets is permissible only if reproduction is without alteration and is accompanied by all associated warranties, conditions, limitations, and notices. Reproduction of this information with alteration is an unfair and deceptive business practice. TI is not responsible or liable for such altered documentation. Information of third parties may be subject to additional restrictions.

Resale of TI products or services with statements different from or beyond the parameters stated by TI for that product or service voids all express and any implied warranties for the associated TI product or service and is an unfair and deceptive business practice. TI is not responsible or liable for any such statements.

TI products are not authorized for use in safety-critical applications (such as life support) where a failure of the TI product would reasonably be expected to cause severe personal injury or death, unless officers of the parties have executed an agreement specifically governing such use. Buyers represent that they have all necessary expertise in the safety and regulatory ramifications of their applications, and acknowledge and agree that they are solely responsible for all legal, regulatory and safety-related requirements concerning their products and any use of TI products in such safety-critical applications, notwithstanding any applications-related information or support that may be provided by TI. Further, Buyers must fully indemnify TI and its representatives against any damages arising out of the use of TI products in such safety-critical applications.

TI products are neither designed nor intended for use in military/aerospace applications or environments unless the TI products are specifically designated by TI as military-grade or "enhanced plastic." Only products designated by TI as military-grade meet military specifications. Buyers acknowledge and agree that any such use of TI products which TI has not designated as military-grade is solely at the Buyer's risk, and that they are solely responsible for compliance with all legal and regulatory requirements in connection with such use.

TI products are neither designed nor intended for use in automotive applications or environments unless the specific TI products are designated by TI as compliant with ISO/TS 16949 requirements. Buyers acknowledge and agree that, if they use any non-designated products in automotive applications, TI will not be responsible for any failure to meet such requirements.

Following are URLs where you can obtain information on other Texas Instruments products and application solutions:

Products Applications

Audio www.ti.com/audio Communications and Telecom www.ti.com/communications **Amplifiers** amplifier.ti.com Computers and Peripherals www.ti.com/computers dataconverter.ti.com Consumer Electronics www.ti.com/consumer-apps **Data Converters DLP® Products** www.dlp.com **Energy and Lighting** www.ti.com/energy DSP dsp.ti.com Industrial www.ti.com/industrial Clocks and Timers www.ti.com/clocks Medical www.ti.com/medical Interface interface.ti.com Security www.ti.com/security

Logic Space, Avionics and Defense <u>www.ti.com/space-avionics-defense</u>

Power Mgmt power.ti.com Transportation and Automotive www.ti.com/automotive
Microcontrollers microcontroller.ti.com Video and Imaging www.ti.com/video

RFID <u>www.ti-rfid.com</u>
OMAP Mobile Processors www.ti.com/omap

Wireless Connectivity www.ti.com/wirelessconnectivity

TI E2E Community Home Page <u>e2e.ti.com</u>