

March 2009

D44H11TU NPN Epitaxial Silicon Transistor

- Low Collector-Emitter Saturation Voltage : V_{CE}(sat) = 1V (Max.) @ 8A
- Fast Switching Speeds
- Complement to KSE45H



1.Base 2.Collector 3.Emitter

Absolute Maximum Ratings T_C=25°C unless otherwise noted

Symbol	Parameter	Value			
V _{CEO}	Collector-Emitter Voltage	80 V			
V _{EBO}	mitter-Base Voltage 5 V				
I _C	Collector Current (DC)	10 A			
I _{CP}	Collector-Current (Pulse)	20 A			
P _C	Collector Dissipation (T _C =25°C)	50	W		
	Collector Dissipation (T _a =25°C)	1.67	W		
TJ	Junction Temperature	150	°C		
T _{STG}	Storage Temperature	- 55 ~ 150	°C		

Electrical Characteristics T_C=25°C unless otherwise noted

Symbol	Parameter	Test Condition	Min.	Тур.	Max.	Units
BV _{CEO}	Collector-Emitter Breakdown Voltage	I _C = 10mA, I _B = 0	80			V
BV _{EBO}	Emitter-Base Breakdown Voltage	$I_E = 500 \mu A, I_C = 0$	5			V
I _{CES}	Collector Cut-off Current	V _{CE} = Rated V _{CEO} , V _{EB} = 0			10	μА
I _{EBO}	Emitter Cut-off Current	V _{EB} = 5V, I _C = 0			100	μА
h _{FE}	DC Current Gain	V _{CE} = 1V, I _C = 2A	60			
V _{CE(sat)}	Collector-Emitter Saturation Voltage	I _C = 8A, I _B = 0.4A			1	V
V _{BE(sat)}	Base-Emitter Saturation Voltage	$I_C = 8A, I_B = 0.8A$			1.5	V
f _T	Current Gain Bandwidth Product	$V_{CE} = 10V, I_{C} = 0.5A$		50		MHz
C _{ob}	Output Capacitance	V _{CB} = 10V, f = 1MHz		130		pF
t _{ON}	Turn On Time			300		ns
t _{STG}	Storage Time	$V_{CC} = 20V, I_C = 5A$		500		ns
t _F	Fall Time	$I_{B1} = -I_{B2} = 0.5A$		140		ns

- These ratings are limiting values above which the serviceability of any semiconductor device may be impaired.
 These are steady state limits. The factory should be consulted on applications involving pulsed or low duty cycle operations.
 These ratings are based on a maximum junction temperature of 150degrees C.

Typical Performance Characteristics

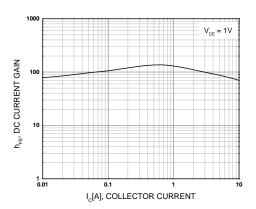


Figure 1. DC current Gain

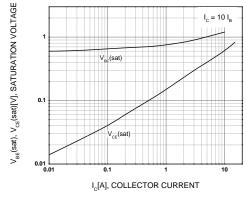


Figure 2. Base-Emitter Saturation Voltage Collector-Emitter Saturation Voltage

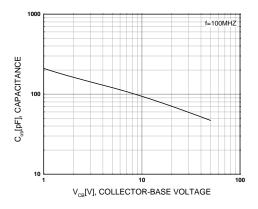


Figure 3. Collector Output Capacitance

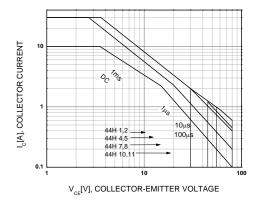


Figure 4. Safe Operating Area

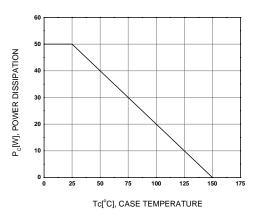
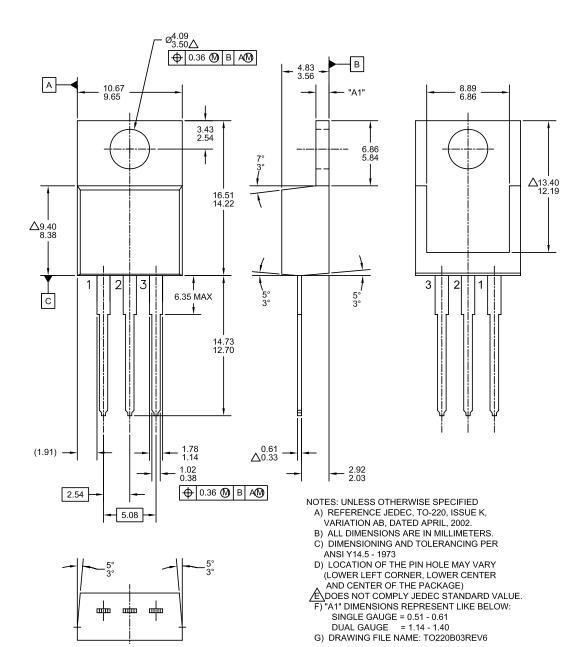


Figure 5. Power Derating

Mechanical Dimensions

TO-220



Dimensions in Millimeters





TRADEMARKS

The following includes registered and unregistered trademarks and service marks, owned by Fairchild Semiconductor and/or its global subsidiaries, and is not intended to be an exhaustive list of all such trademarks.

Build it Now™
CorePLUS™
CorePOWER™

CROSSVOLT™
CTL™
Current Transfer Logic™
EcoSPARK®

EcoSPARK® EfficentMaxTM EZSWITCHTM *

EZ™ **F**®

Fairchild[®]
Fairchild Semiconductor[®]
FACT Quiet Series[™]

FACT®
FAST®
FastvCore™
FlashWriter®*
FPS™
F-PFS™

Global Power Resource SM Green FPS™

Green FPS™ e-Series™

GTOTM
IntelliMAXTM
ISOPLANARTM
MegaBuckTM
MICROCOUPLERTM

MicroFET™
MicroPak™
MillerDrive™
MotionMax™
Motion-SPM™
OPTOLOGIC®
OPTOPLANAR®

PDP SPM™
Power-SPM™
PowerTrench®
PowerXS™

Programmable Active Droop™

QFET®
QS™
Quiet Series™
RapidConfigure™

Saving our world, 1mW/W/kW at a time™ SmartMax™

SMART STARTIM
SPM®
STEALTHIM
SUPERFETIM
SUPERSOTIM-3
SUPERSOTIM-6
SUPERSOTIM-8
SUPERMOSIM
SYNCFETIM
SYNCFETIM
SYSTEM®

The Power Franchise®

merchise
FinyBoost™
FinyBoost™
FinyBoost™
FinyLogi©
FinYOPTO™
FinyPower™
FinyPWM™
FinyWire™
FinyWire™
FiriFault Detect™
TRUECURRENT™

SerDes"
UHC®
Ultra FRFET™
VCX™
VisualMax™
XS™

սSerDes™

DISCLAIMER

FAIRCHILD SEMICONDUCTOR RESERVES THE RIGHT TO MAKE CHANGES WITHOUT FURTHER NOTICE TO ANY PRODUCTS HEREIN TO IMPROVE RELIABILITY, FUNCTION, OR DESIGN. FAIRCHILD DOES NOT ASSUME ANY LIABILITY ARISING OUT OF THE APPLICATION OR USE OF ANY PRODUCT OR CIRCUIT DESCRIBED HEREIN; NEITHER DOES IT CONVEY ANY LICENSE UNDER ITS PATENT RIGHTS, NOR THE RIGHTS OF OTHERS. THESE SPECIFICATIONS DO NOT EXPAND THE TERMS OF FAIRCHILD'S WORLDWIDE TERMS AND CONDITIONS, SPECIFICALLY THE WARRANTY THEREIN, WHICH COVERS THESE PRODUCTS.

LIFE SUPPORT POLICY

FAIRCHILD'S PRODUCTS ARE NOT AUTHORIZED FOR USE AS CRITICAL COMPONENTS IN LIFE SUPPORT DEVICES OR SYSTEMS WITHOUT THE EXPRESS WRITTEN APPROVAL OF FAIRCHILD SEMICONDUCTOR CORPORATION.

As used herein:

- Life support devices or systems are devices or systems which, (a) are intended for surgical implant into the body or (b) support or sustain life, and (c) whose failure to perform when properly used in accordance with instructions for use provided in the labeling, can be reasonably expected to result in a significant injury of the user.
- A critical component in any component of a life support, device, or system whose failure to perform can be reasonably expected to cause the failure of the life support device or system, or to affect its safety or effectiveness.

ANTI-COUNTERFEITING POLICY

Fairchild Semiconductor Corporation's Anti-Counterfeiting Policy. Fairchild's Anti-Counterfeiting Policy is also stated on our external website, www.fairchildsemi.com, under Sales Support.

Counterfeiting of semiconductor parts is a growing problem in the industry. All manufacturers of semiconductor products are experiencing counterfeiting of their parts. Customers who inadvertently purchase counterfeit parts experience many problems such as loss of brand reputation, substandard performance, failed applications, and increased cost of production and manufacturing delays. Fairchild is taking strong measures to protect ourselves and our customers from the proliferation of counterfeit parts. Fairchild strongly encourages customers to purchase Fairchild parts either directly from Fairchild or from Authorized Fairchild Distributors who are listed by country on our web page cited above. Products customers buy either from Fairchild directly or from Authorized Fairchild Distributors are genuine parts, have full traceability, meet Fairchild's quality standards for handling and storage and provide access to Fairchild's full range of up-to-date technical and product information. Fairchild and our Authorized Distributors will stand behind all warranties and will appropriately address any warranty issues that may arise. Fairchild will not provide any warranty coverage or other assistance for parts bought from Unauthorized Sources. Fairchild is committed to combat this global problem and encourage our customers to do their part in stopping this practice by buying direct or from authorized distributors.

PRODUCT STATUS DEFINITIONS

Definition of Terms

Datasheet Identification	Product Status Definition	
Advance Information	Formative / In Design	Datasheet contains the design specifications for product development. Specifications may change in any manner without notice.
Preliminary	First Production Datasheet contains preliminary data; supplementary data will be published at a later date. Fairchild Semiconductor reserves the right to make changes at any time without notice to improve design.	
No Identification Needed	Datasheet contains final specifications. Fairchild Semiconductor reserves the right to make change at any time without notice to improve the design.	
Dbsolete Not In Production Datasheet contains specifications on a product that is discontinued by Fairchild Se The datasheet is for reference information only.		Datasheet contains specifications on a product that is discontinued by Fairchild Semiconductor. The datasheet is for reference information only.

Rev. I39

^{*} EZSWITCH™ and FlashWriter® are trademarks of System General Corporation, used under license by Fairchild Semiconductor.